THOMAS BROWN

ESTATES



46 Barnfield Road, Orpington, BR5 3LR

- 2 Double Bedroom End of Terrace House
- Walking Distance to St. Mary Cray Station

Asking Price: £345,000

- Open Plan Kitchen/Diner
- No Forward Chain








Property Description

Thomas Brown Estates are delighted to offer this two double bedroom end of terrace property being offered to the market with no forward chain. The accommodation on offer comprises: entrance porch, lounge and an open plan kitchen/diner that spans the rear of the property to the ground floor. To the first floor are two double bedrooms and family bathroom. Externally there is a garden to the rear and on road parking to the front. Please note the property does require modernisation throughout and this has been reflected in the asking price. Barnfield Road is well located for local schools, shops, bus routes and St. Mary Cray mainline station. Please call Thomas Brown Estates to arrange an appointment to view.









ENTRANCE PORCH

Double glazed opaque door to front, tiled flooring.

LOUNGE

14' 11" x 11' 06" (4.55m x 3.51m) Double glazed window to front, laminate flooring, radiator.

KITCHEN/DINER

17' 10" x 9' 08" (5.44m x 2.95m) Range of matching wall and base units with worktops over, stainless steel sink and drainer, space for fridge/freezer, space for washing machine, double glazed window to rear, double glazed French door to rear, tiled flooring and tile effect flooring, radiator.

STAIRS TO FIRST FLOOR LANDING Double glazed window to side, carpet.

BEDROOM 1

14' 11" x 9' 03" (4.55m x 2.82m) Built in and fitted wardrobes, double glazed window to front, carpet, radiator.

BEDROOM 2

11' 0" x 10' 04" (3.35m x 3.15m) (measured at maximum) Built in wardrobe, double glazed window to rear, carpet, radiator.

BATHROOM

Low level WC, wash hand basin, bath with shower attachment, two double glazed opaque windows to rear, tiled walls, tile effect flooring.

OTHER BENEFITS INCLUDE:

REAR GARDEN

45' 0" (13.72m) Patio, flowerbeds, brick storage shed, side access.

FRONT GARDEN

Laid to lawn, path to front door.

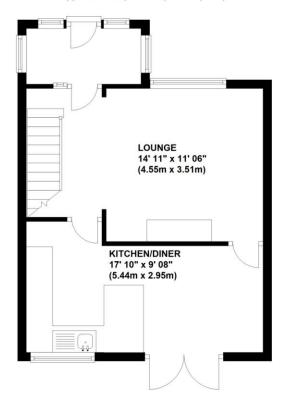
DOUBLE GLAZING

CENTRAL HEATING SYSTEM

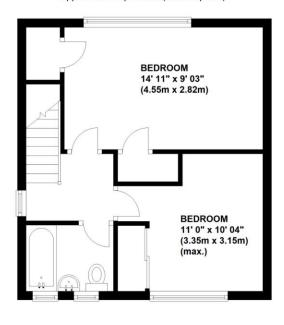
NO FORWARD CHAIN

Ground Floor

Approx. 36.6 sq. metres (393.8 sq. feet)



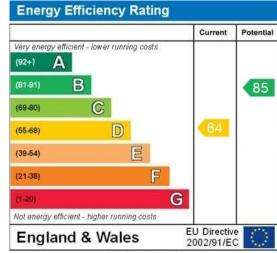
First Floor Approx. 33.1 sq. metres (356.6 sq. feet)



Total area: approx. 69.7 sq. metres (750.4 sq. feet)



Construction: Standard
Council Tax Band: D
Tenure: Freehold



WWW.EPC4U.COM

No statement in these details is to be relied upon as representation of fact, and purchasers should satisfy themselves by inspection or otherwise as to the accuracy of the statements contained within. These details do not constitute any part of any offer or contract. Thomas Brown Estates and their employees and agents do not have any authority to give warranty or representation whatsoever in respect of this property. These details and all statements herein are provided without any responsibility on the part of Thomas Brown Estates or the vendors.

Thomas Brown Estates have not tested the equipment or central heating system mentioned in these particulars and the purchasers are advised to satisfy themselves as to the working order and condition.

Measurements: Great care is taken when measuring, but measurements should not be relied upon for ordering carpets, equipment, etc.

The Laws of copyright protect this material. The Owner of the copyright is Thomas Brown Estates. This property sheet forms part of our database, and is protected by the database right and copyright laws. No unauthorised copying or distribution without permission.

Registered Office: Lawrence & Co, 94 Brook Street, Erith, DA8 1JF. Registered in England no. 6048974



Telephones Manned: Mon-Fri: 8am – 8pm

Sat: 8am – 5pm Sun: 10am – 4pm

