THOMAS BROWN

ESTATES




43 Kevington Drive, Orpington, BR5 2NT Asking Price: £548,000

- 5 Bedroom, 2 Bathroom Semi-Detached House
- Well Located for St. Mary Cray Station
- Deceptively Spacious (over 1600 sqft)
- Rear & Side Extended, 105' Rear Garden










Thomas Brown Estates are delighted to offer this deceptively spacious (over 1600 sqft) five bedroom two bathroom rear and side extended semidetached property, boasting a large 105' rear garden and easy walking distance to St. Mary Cray Station. Although the property already boasts a strong floor space there is fantastic potential to extend into the loft (STPP) as many have done in the locality. The property on offer comprises: entrance porch and hallway, large open plan 27'2 lounge/dining room, extended fitted kitchen, lean to, bathroom and two bedrooms to the ground floor. To the first floor are three double bedrooms and a shower room. Externally there is a large 105' garden mainly laid to lawn and a driveway to the front for two/three vehicles. Kevington Drive is well located for local schools, shops, bus routes, and St. Mary Cray mainline station. Please call Thomas Brown Estates to arrange an appointment to view to fully appreciate the size of plot and floorspace on offer.











ENTRANCE PORCH

Door to front, double glazed window to front and side, tiled flooring.

ENTRANCE HALL

Double glazed door to front, carpet, radiator.

LOUNGE/DINER

27' $02" \times 12'$ 08" (8.28m \times 3.86m) Double glazed bay window to front, double glazed sliding doors to lean-to, wood flooring, two radiators.

KITCHEN

18' 04" x 9' 02" (5.59m x 2.79m) Range of matching wall and base units with worktops over, one and a half bowl sink and drainer, integrated oven, integrated 5 ring gas hob, space for American fridge/freezer, space for washing machine, space for dishwasher, double glazed window to rear, double glazed door and double glazed window to side, tiled flooring.

LEAN-TO

 $10^{\prime}~10^{\prime\prime}~x~10^{\prime}~09^{\prime\prime}$ (3.3m x 3.28m) Window and doors to rear, laminate flooring.

BEDROOM

21' 0" x 9' 06" (6.4m x 2.9m) (measured at maximum) Fitted wardrobes, double glazed sliding door to rear, carpet, two radiators

BEDROOM/STUDY

10' $04" \times 7'$ 02" (3.15m x 2.18m) Double glazed window to front, carpet, radiator.

BATHROOM

Low level WC, wash hand basin, bath with shower attachment, tiled walls, tiled flooring, radiator.

STAIRS TO FIRST FLOOR LANDING

Storage cupboard, double glazed window to front and side, carpet, radiator.

BEDROOM 1

13' 04" x 12' 10" (4.06m x 3.91m) Builtin wardrobe, double glazed window to rear, carpet, radiator.

BEDROOM 2

 $12' \ 11'' \ x \ 9' \ 10'' \ (3.94m \ x \ 3m)$ Fitted wardrobes, double glazed window to front, carpet, radiator.

BEDROOM 3

 12^{\prime} 07" x 10^{\prime} 02" (3.84m x 3.1m) Double glazed window to rear, carpet, radiator.

SHOWER ROOM

Low level WC, wash hand basin, bidet, shower cubide, double glazed opaque window to side, tiled walls, vinyl flooring, radiator.

OTHER BENEFITS INCLUDE:

SOUTH FACING GARDEN

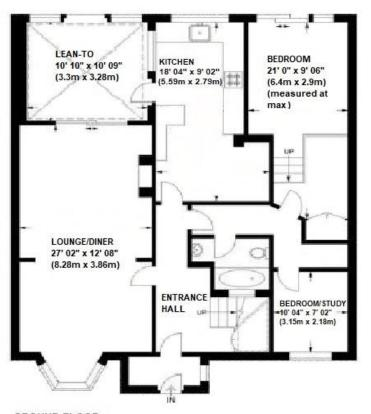
105' (32m) Patio area with rest laid to lawn, mature shrubs, shed.

OFF STREET PARKING

Drive for 2/3 vehides.

DOUBLE GLAZING

CENTRAL HEATING SYSTEM



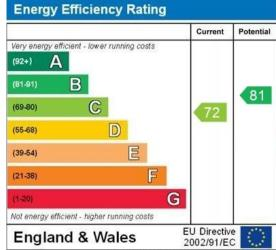


GROUND FLOOR

APPROXIMATE GROSS INTERNAL AREA 1660 SQ FT / 154.2 SQ M



Construction: Standard
Council Tax Band: D
Tenure: Freehold



WWW.EPC4U.COM

No statement in these details is to be relied upon as representation of fact, and purchasers should satisfy themselves by inspection or otherwise as to the accuracy of the statements contained within. These details do not constitute any part of any offer or contract. Thomas Brown Estates and their employees and agents do not have any authority to give warranty or representation whatsoever in respect of this property. These details and all statements herein are provided without any responsibility on the part of Thomas Brown Estates or the vendors.

Thomas Brown Estates have not tested the equipment or central heating system mentioned in these particulars and the purchasers are advised to satisfy themselves as to the working order and condition.

Measurements: Great care is taken when measuring, but measurements should not be relied upon for ordering carpets, equipment, etc.

The Laws of copyright protect this material. The Owner of the copyright is Thomas Brown Estates. This property sheet forms part of our database, and is protected by the database right and copyright laws. No unauthorised copying or distribution without permission.

Registered Office: Lawrence & Co, 94 Brook Street, Erith, DA8 1JF. Registered in England no. 6048974

